



Electric rack actuator for opening and closing sheds, skylights, solar shading blades and domes



Description for bill of materials

Comunello electric actuator model Airwin with linear rack transmission. Operation at 230V 50Hz, or 24Vdc. Opening electronic limit switch, closing current-limitation stop. Up to 6 different strokes, adjustable via dip switch also when motor is powered off. Can be connected in parallel.

Conforming to Directives 2006/95/EC and 2004/108/EC (version at 24 Vdc conforming to Directive 2004/108/EC).





W-NET is an innovative data transmission system for the coordination of several actuators (2 to 4) on one window, without an external control unit (Airwin A65).



Remote control option for the versions with W-BUS technology.


Technical characteristics

ARTICLE	A45 basic	A65 basic	A MECH
Voltage	230V / 24V	230V / 24V	-
Power consumption	36W	45W	-
Max. absorption.	0.2A / 1,5A	0.36A / 1.85A	-
Max. thrust	450 N	650 N	-
Operation	S2 - 4 min	S2 - 4 min	-
Protection degree (IP)	IP44	IP44	IP44
Working temperature	-5°C / +50°C	-5°C/+50°C	-5°C/+50°C
Can be operated in parallel	Max. 30 actuators	Max. 30 actuators	Max. 30 actuators
W-NET	-	2W-NET, 3W-NET, 4W-NET	-
Stroke	6 models: 180 - 230 - 350 - 550 - 750 - 1000 mm	6 models: 180 - 230 - 350 - 550 - 750 - 1000 mm	6 models: 180 - 230 - 350 - 550 - 750 - 1000 mm
Speed	10 mm/sec	10 mm/sec	10 mm/sec
Weight	6 models: 1,70 - 1,75 - 1,90 - 4,50 - 5,50 - 6,00 Kg	6 models: 1,70 - 1,75 - 1,90 - 4,50 - 5,50 - 6,00 Kg	6 models: 1,80 - 2,00 - 2,40 - 3,10 - 3,80 - 4,60 Kg

AIRWIN

COMUNELLO FRAME AUTOMATION

STRONG



Special rack with high peak-load resistance

LIMIT STOPS

Sizes



Closing limit switches with current limitation function: guarantee of safe and perfect closing over time

RELIABLE



The actuator oscillates on support brackets and accompanies the movement of the window

SAFE



Obstacle detection and soft start and stop system for greater safety and precision.

SIMPLE

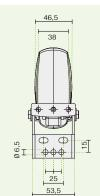


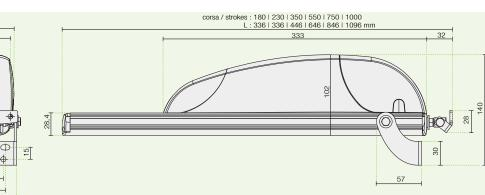
Adjustable fixing bracket on the device track for easy assembly.

A-MECH



The A-MEC accessory can join up to 4 additional thrust points, by distributing the force throughout the casing, even if very large







Actuator with 1.5 m power cord, anchoring bracket and adjustment screws, fixing



bracket for outward windows and domes. Multi-language instructions.

